

INLINE

5000 SERIES 1800 FREESTANDING/SQUARE **HEATED**

RANGE	INLINE 5000 SERIES			
TEMPERATURE	HEATED			
MODEL	IN-5H18-SQ-FF-FS	IN-5H18-SQ-SD-FS		
FRONT	SQUARE/ FIXED FRONT	SQUARE/ SLIDING DOORS		
INSTALLATION	FREESTANDING			
HEIGHT	1443mm			
WIDTH	1807mm			
DEPTH	770mm			

TEMPERATURE RANGE	+55°C – +95°C	
RECOMMENDED CORE PRODUCT TEMPERATURE	+65°C - +80°C	
ENVIRONMENTAL TEST CONDITIONS	22°C / 65% RH	

FEATURES

- High energy efficiency: 4.15 kWh per hour (average)
- Cabinet operating temperature range +55°C +95°C Recommended core product temperature +65°C - +80°C
- Smart display with double-glazed glass finished with a black trim

Fixed Front or Sliding Doors Heated Display

- Three tiltable, height-adjustable stainless steel wire rack shelves are full cabinet width to support maximum display capacity
- 25,000 hour LED lighting system at 2758 lumens per metre in cabinet top and to each shelf
 - Unique shelf mounted ticket strip front and rear: 30mm

Operational Excellence

- Sliding doors (staff side) and fixed front or sliding doors options
- Constructed from stainless and mild steel with fully double-glazed, toughened safety glass for maximum energy efficiency, climate control and durability
- Low-wattage, high-density element provides even temperature distribution
- Designed to be installed into joinery
- Fitted with adjustable 150mm legs (+30mm adjustment)



Showing: Inline 5000 Series heated 1800mm square freestanding fixed front

OPTIONS & ACCESSORIES

Contact a FPG Sales Representative for our full range, including:

- Shelf trays: Toughened safety glass or mild steel. Colour and woodprint options available for steel shelf trays
- Stainless steel product trays with three sides
- Stainless steel pie chutes
- Additional shelf
- Branded decals

- Rear door or end glass mirror application
- Adjustable 100mm legs (+25mm adjustment). lockable castors or unidirectional rollers
- External stainless steel chassis surround
- Rear deck assemblies
- · Custom joinery solution















INLINE

5000 SERIES 1800 FREESTANDING/SQUARE HEATED

HEATED DATA

MODEL	TEMPERATURE RANGE	RECOMMENDED CORE PRODUCT TEMPERATURE	ENVIRONMENTAL TEST CONDITIONS	HEATING
IN-5H18-SQ-XX-FS	+55°C - +95°C	+65°C - +80°C	22°C / 65% RH	Low-wattage, high-density element

ELECTRICAL DATA

MODEL	VOLTAGE BUILDE	E24H	E24H	kWh per hour	IP	MAINS		LED LIGHTING					
MODEL	VOLTAGE	PHASE	CURRENT	(kWh)	(average) RATIN	(average)	(Wh) (average)	RATING	CONNECTION	CONNECTION PLUG	HOURS	LUMENS	COLOUR
IN-5H18-SQ-XX-FS	220-240 V	Single	27.1 A	99.6	4.15	IP 22	Fixed wiring ¹	N/A	25,000	2758 per metre	Natural		

¹Please see the manual for more information.

CAPACITY, ACCESS & CONSTRUCTION

MODEL	DISPLAY AREA	LEVELS	ACCESS FRONT	ACCESS REAR	CHASSIS CONSTRUCTION
IN-5H18-SQ-FF-FS	2.2 m ²	3 Shelves	Fixed front	Sliding doors	Stainless 304 and mild steel
IN-5H18-SQ-SD-FS	2.2 m ²	3 Shelves	Sliding doors	Sliding doors	Stainless 304 and mild steel

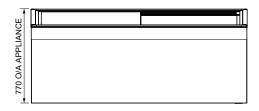
DIMENSIONS

MODEL	H x W x D mm (Uncrated)	MASS (Uncrated)		
IN-5H18-SQ-XX-FS	1443 x 1807 x 770	195 kg		

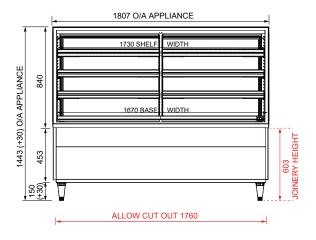
Crated weights and dimensions vary. Please contact us for information on your shipment

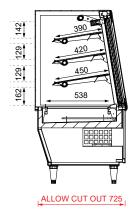
Installation note:

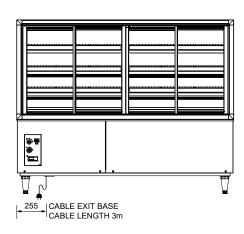
 $Model\ cutout\ dimensions:\ IN-5H18-SQ-XX-FS\ models\ require\ 1760\times 725mm\ benchtop\ cutout.\ Joinery\ height\ 603mm\ (see\ product\ manual\ for\ installation\ guide).$



PLAN VIEW







FRONT ELEVATION SECTION VIEW

REAR ELEVATION

More information including technical data and installation guidelines is available from the Product Manual published on our website.

In line with our policy to continually develop, improve and support our products, Future Products Group Ltd reserves the right to change specifications and design without notice.





