

# INLINE

## 3000 SERIES BAIN MARIE 1200 ON-COUNTER/SQUARE **HEATED**

| RANGE        | INLINE 3000 SERIES BAIN MARIE |  |  |  |
|--------------|-------------------------------|--|--|--|
| TEMPERATURE  | HEATED                        |  |  |  |
| MODEL        | IN-3B12-SQ-FF-OC              |  |  |  |
| FRONT        | SQUARE/FIXED FRONT            |  |  |  |
| INSTALLATION | ON-COUNTER                    |  |  |  |
| HEIGHT       | 777mm                         |  |  |  |
| WIDTH        | 1200mm                        |  |  |  |
| DEPTH        | 662mm                         |  |  |  |

| TEMPERATURE RANGE                       | +30°C - +110°C |
|-----------------------------------------|----------------|
| RECOMMENDED CORE<br>PRODUCT TEMPERATURE | +65°C - +80°C  |
| ENVIRONMENTAL TEST CONDITIONS           | 22°C / 65% RH  |

### **FEATURES**

- High energy efficiency: 1.2 kWh per hour (average)
- Cabinet operating temperature range +30°C +110°C Recommended core product temperature +65°C - +80°C
- Smart display with double-glazed glass finished with a black trim

### **Fixed Front Heated Display**

- Fitted with halogen heat lamps, with 3000 hour warm white lighting
- Supplied with 3x 1/1 gastronorm dishes 65mm deep
- Extrusions at the bottom of the cabinet both front and rear are fitted with stainless steel panels that can be replaced with branded inserts



Showing: Inline 3000 Series Bain Marie heated 1200mm square on-counter fixed front

### Operational Excellence

- Sliding doors (staff side) and fixed front (customer side)
- Constructed from stainless and mild steel with fully double-glazed, toughened safety glass for maximum energy efficiency, climate control and durability
- Low-wattage, high-density element provides even temperature distribution
- Dry operation well only
- Positioned on counter top

### **OPTIONS & ACCESSORIES**

Contact a FPG Sales Representative for our full range, including:

- · Add a holding shelf
- Branded decals/inserts
- Rear door or end glass mirror application
- · GN pans (various sizes)
- · GN dividers
- · Forward-facing controls
- · Custom joinery solution



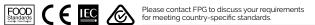














# INLINE

## 3000 SERIES BAIN MARIE 1200 ON-COUNTER/SQUARE HEATED

#### **HEATED DATA**

| MODEL            | TEMPERATURE RANGE | RECOMMENDED CORE PRODUCT TEMPERATURE | ENVIRONMENTAL<br>TEST CONDITIONS | HEATING                                                        |
|------------------|-------------------|--------------------------------------|----------------------------------|----------------------------------------------------------------|
| IN-3B12-SQ-FF-OC | +30°C - +110°C    | +65°C – +80°C                        | 22°C / 65% RH                    | Low-wattage, high-density element / 2x 100 watt linear halogen |

### **ELECTRICAL DATA**

| MODEL            | VOLTAGE   | DUAGE  | CLIDDENIT | E24H  | kWh per hour IP | IP     | MAINS                    |                    | HEAT LAMPS                    | HALOGEN | N LIGHTING |
|------------------|-----------|--------|-----------|-------|-----------------|--------|--------------------------|--------------------|-------------------------------|---------|------------|
| MODEL            | VOLIAGE   | PHASE  | CURRENT   | (kWh) | (average)       | RATING | CONNECTION               | CONNECTION PLUG1   | HEAT LAMPS                    | HOURS   | COLOUR     |
| IN-3B12-SQ-FF-OC | 220-240 V | Single | 7.8 A     | 28.8  | 1.2             | IP 22  | 3 metre,<br>3 core cable | 10 amp, 3 pin plug | 2x 100 watt<br>linear halogen | 3000    | Warm white |

<sup>&</sup>lt;sup>1</sup>Please advise country to change plug specification.

### CAPACITY, ACCESS & CONSTRUCTION

| MODEL            | DISPLAY AREA        | NO. OF 1/1 PANS | ACCESS FRONT | ACCESS REAR   | CHASSIS CONSTRUCTION         |
|------------------|---------------------|-----------------|--------------|---------------|------------------------------|
| IN-3B12-SQ-FF-OC | 0.45 m <sup>2</sup> | 3               | Fixed front  | Sliding doors | Stainless 304 and mild steel |

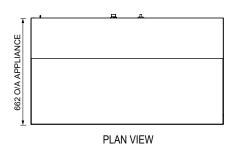
### **DIMENSIONS**


777 O/A APPLIANCE 620

57

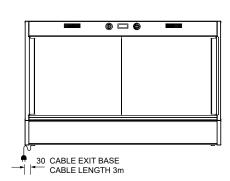
| MODEL            | H x W x D mm (Uncrated) | MASS (Uncrated) |  |  |
|------------------|-------------------------|-----------------|--|--|
| IN-3B12-SQ-FF-OC | 777 x 1200 x 662        | - kg            |  |  |

Crated weights and dimensions vary. Please contact us for information on your shipment.









FRONT ELEVATION SECTION VIEW REAR ELEVATION

More information including technical data and installation guidelines is available from the Product Manual published on our website.

In line with our policy to continually develop, improve and support our products, Future Products Group Ltd reserves the right to change specifications and design without notice.





